



Second Interim Report


Report to Board of Education March 12, 2013

Second Interim Report

- One of three annual financial reports
- Reports actual financial results through January 31 and projections through 2014-15
- Key to determining District's fiscal viability
- Components of the Report

Sources of Factors/Assumptions


- Orange County
 Department of Ed
- California
 Department of Ed
- School Services of California
- Other relevant professional sources



Updating the 2012-13 Budget



2012-13 Budget - Adjustments



- No material midyear changes
- Ongoing budget adjustments caused by routine financial changes

Ongoing Budget Adjustments

- Categorical revenues and expenses
- Other income accounts
- Encroachment
- Salaries and benefits
- Health Insurance
- All other expenditure accounts

2012-13 Revised Budget

Projected net income –

First Interim \$ 66,769

Second Interim \$828,410

Projected Unrestricted Ending Fund Balance

\$17.8 M ~ 17.1%

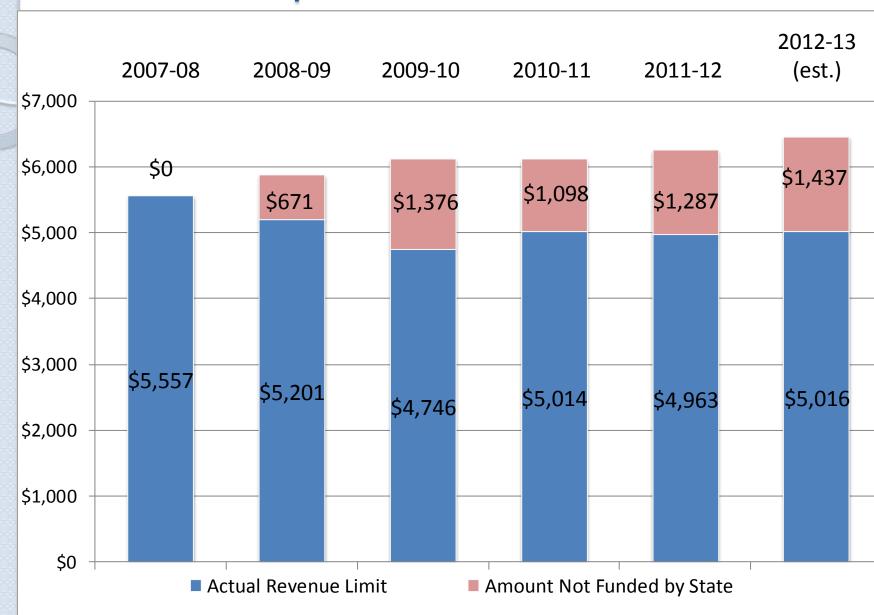


- Three year projection is presented through June 30, 2015
- Current variables and assumptions as directed by OCDE
- Governor's Proposed Budget (including LCFF) NOT incorporated



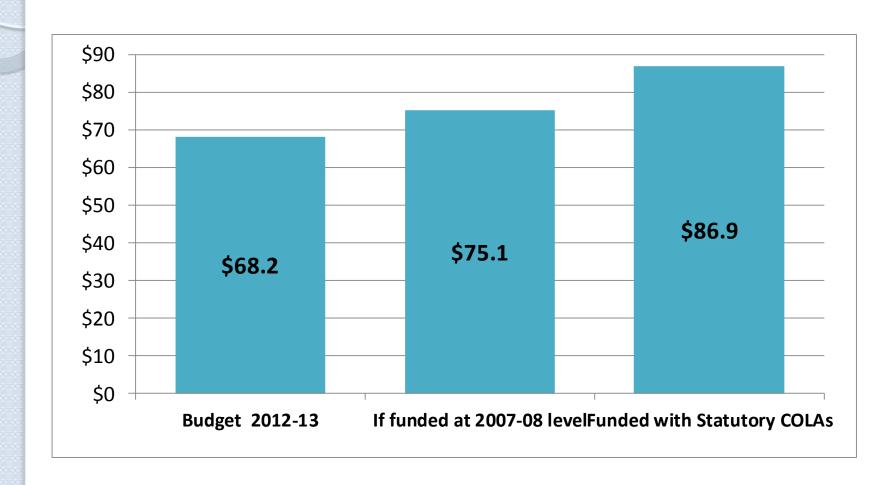
	<u>12-13</u>	<u>13-14</u>	<u> 14-15</u>
Effective Revenue Limit COLA	1.08%	1.65%	2.2%
Dollars per ADA	\$5,016	\$5,099	\$5,211
Dollar Change per ADA	\$54	\$83	\$112
Change in ADA	-100-	-0-	-0-

Revenue Limit per Student



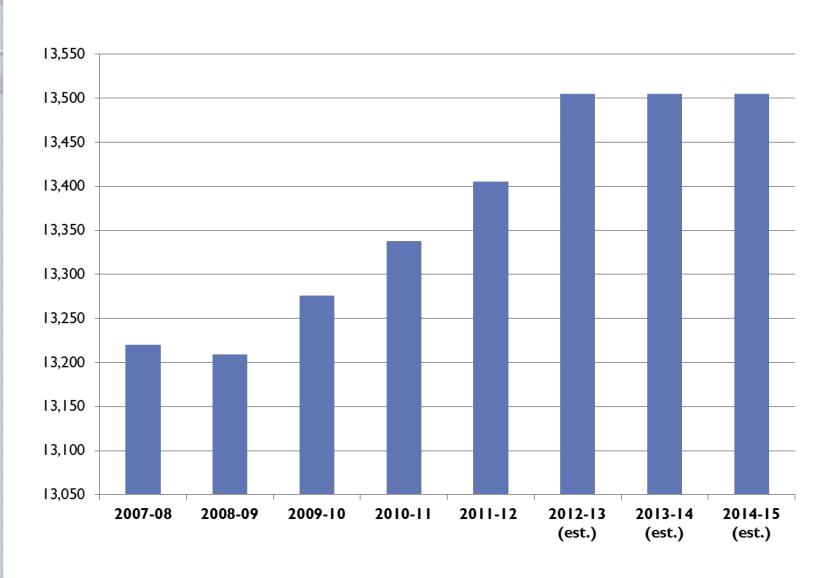
Revenue Limit Income – Actual vs. COLA

All amounts in Millions



Estimated Total Revenue Limit

FSD Revenue Limit ADA



Multi-Year Projections – Other Factors

- Flexibility
 - Tier 3 Categorical sweep \$3.2 million
 - K-3 CSR Flexibility
- Salaries and Benefits
 - No furlough days projected beyond current year
 - Step and column increase
 - 8% increase for health insurance added

<u>12-13</u>

13-14

<u> 14-15</u>

Projected Unrestricted Gain/(Loss)

\$828,410

(\$1,935,707) (\$4,957,102)

Projected Unrestricted

Ending Fund Balance

\$17.8M

\$16.3M

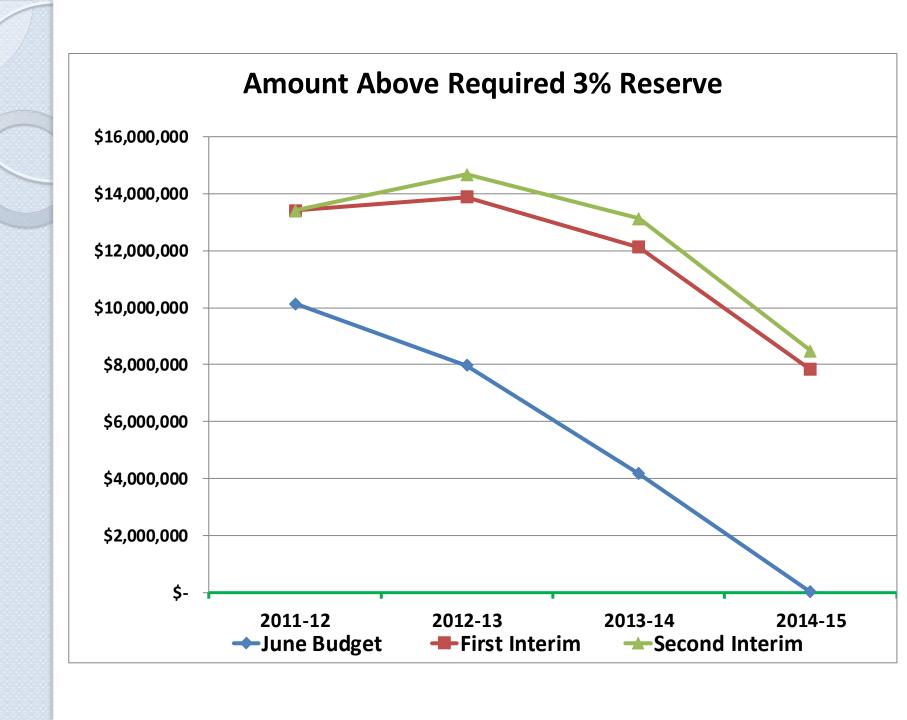
\$11.8M

Fund Balance Percent

17.1%

15.3%

10.7%



District Certification

- The District shows above required 3% reserve as of June 30, 2015
- The District is certifying "Positive"
- A positive certification indicates that the
 District will be able to meet is financial
 obligations for the current and subsequent
 two fiscal years

Governor's January Budget Proposal



Governor's January Budget Proposal

- A PROPOSAL
- Will be revised in May, and again by Legislature for final budget
- For the first time in 5 years, per student \$\$
 increases
- Prop 98 sees \$2.7 billion (5%) increase
- LCFF a radical change to way K-12 education is funded

Major LCFF Elements

- The LCFF would replace revenue limits and most categorical program funding
- Funding is flexible and could be used for any educational purpose



Elements of the Proposed Formula

- A base grant target equal to the undeficited statewide average base revenue limit per ADA
- Differential adjustments for school grade spans
- Added funding for K-3 Class-Size Reduction (CSR) and 9-12 Career Technical Education (CTE)
- Additional funding based on the demographics of the schools, including:
 - English Learner population
 - Pupils eligible for free and reduced-price meals
 - Foster youth

Major LCFF Elements

- Almost all categorical programs added into LCFF
- All LCFF funding is "no strings attached"
- CSR all K-3 to go to 24:I (No penalty for non-compliance?)




Major LCFF Elements

- To be phased in over 7 years (2020-21)
- Total estimated cost = \$15 billion
- Governor proposes \$1.6 billion for this year
- Continued funding dependent on strong economic growth

Impact on FSD

- Dollars are unknown at this time
- Remember, Governor's proposal can and will change before final budget is passed by Legislature
- District Second Interim DOES NOT reflect estimated changes from LCFF



Challenges to FSD

- District goal is a balanced budget
- Projected deficit spending in out years
- Prioritization of new dollars?
 - Deficit spending reduction
 - Restoration of prior cuts
 - Implementation of new programs/services
 - Expectation of employees



Next Steps

- Second Interim Report filed with OCDE for review
- P-2 Attendance Report
- May Revise

District Budget – June 25th

State Budget



QUESTIONS?

